


FastHall™ Analysis Kits for Hall Measurement Integration with Quantum Design PPMS®





Introduction

Cut your measurement time up to one half with the MeasureReady® M91 FastHall™ measurement controller. Measurements are so fast, time-dependent misaligment errors are eliminated using the patented FastHall™ measurement technique.

- FastHall eliminates the need for field reversal
- Up to 100× faster for low-mobility materials
- Lower mobilities can be measured using lower fields

Combine the measurement power of a FastHall Controller with Quantum Design's Physical Property Measurement System (PPMS). In partnership with Quantum Design, the M91 can now be seamlessly integrated with a PPMS measurement application. Two kits are available to easily integrate the M91 into a PPMS:

- Standard resistance: low-cost option that uses a Lake Shore feedthrough box to connect the M91 to the PPMS
- High resistance: low-noise, fully guarded Lake Shore insert





M91 electrical measurement specifications

The M91 FastHall measurement controller integrates all the required source measure and signal switching capabilities to provide a complete start-to-finish Hall analysis.

Resistance (R)

Standard: $10 \text{ m}\Omega$ to $10 \text{ M}\Omega$ source current

High resistance*: Up to 200 G Ω source voltage

Mobility (µ)

Mobility range: 10⁶ cm²/(V s) to 0.001 cm²/(V s)

Parameters

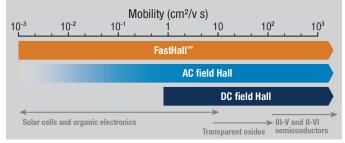
Current source range: 1 µA to 100 mA (lowest usable: 10 nA)

Current measurement range: 100 mA to 10 nA (lowest measureable: 1 pA)

Voltage source range*: 10 mV to 10 V

Voltage measurement range: 1 mV to 10 V

* Only available with M91-HR (high resistance) model



Connection kit comparison



Standard resistance up to 10 $M\Omega$

High resistance up to 200 $G\Omega$

up to 10 MIZZ	up to 200 diz	
Benefits with M91 integration:	Additional benefits with M91 + Lake Shore insert:	
Cut measurement time up to one half with no field reversal needed	Fastest measurements with reduced settling times Best performance for low-noise, low-current	
Switching technique minimizes thermal drift	measurements	
 Eiminates manual trial-and-error steps with optimized calculations 	Fully guarded from instrument to sample	
\$	\$\$	
10 m Ω to 10 M Ω	10 mΩ to 200 GΩ	
M91/PPMS integration with feedthrough box	M91/PPMS integration with low noise, fullly guarded insert	
M91 (standard)	M91-HR (high resistance)	
Current source	Current source, voltage source	
PPMS sample puck	Lake Shore sample board	
Standard twisted pair wiring	Fully guarded (internal coaxial) from intrument to sample	
10 ⁶ cm ² /(V s) to 0.001 cm ² /(V s)		
Supports van der Pauw and Hall bar samples		
Integrated Cernox® temperature sensor local to sample		
FastHall's MeasureLINK® software for Hall measurement control integrates easily with the PPMS MultiVu™ application software		
	Benefits with M91 integration: Cut measurement time up to one half with no field reversal needed Switching technique minimizes thermal drift Eiminates manual trial-and-error steps with optimized calculations \$ 10 mΩ to 10 MΩ M91/PPMS integration with feedthrough box M91 (standard) Current source PPMS sample puck Standard twisted pair wiring 106 cm²/(V s) to Supports van der Paux Integrated Cernox® temperations.	

Standard resistance kit — PPMS/M91 integration via Lake Shore feedthrough box



Diagram 1: PPMS connected to the M91 via feedthrough box

Features

- Low-cost option
- Compatible with Quantum Design PPMS puck
- M91 resistance measurements up to 10 $M\Omega$

Sample connections

The M91 supports both van der Pauw (4 connections) and Hall bar (6 connections) geometries. These samples should be wired to Quantum Design's PPMS sample puck as shown in Diagram 2. When inserted into the PPMS, these sample connections are present on the LEMO connector on the side of the PPMS. The M91-TRIAX-DB25 feedthrough box enables these pins to connect to the M91. Six triaxial cables are included in the kit. Note: guarding is only up to the feedthrough box.

Gray LEMO (puck) pins	FastHall triaxial
3 (CH 1, I+)	1
7 (CH 2, I+)	2
8 (CH 2, I-)	3
12 (CH 3, I-)	4
4 (CH 1, I-)	5
11 (CH 3, I+)	6
10 (CH 2, V-)	AUX 1
9 (CH 2, V+)	AUX 2
6 (CH 1 V-)	Measure common

Internal jumper on measure common: Gray LEMO pin 6, puck CH 1, V-P1-user bridge D shield, pin 13

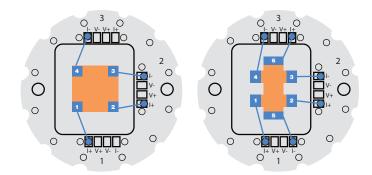


Diagram 2: Pinning for PPMS sample puck

High resistance kit — PPMS/M91 integration via Lake Shore insert

Lake Shore M91-HR



PPMS

Diagram 3: PPMS connected to the M91 with the Lake Shore insert

Features

- Fully guarded from instrument to sample for ultra-low noise measurements
- M91-HR resistance measurements up to 200 GΩ
- Samples mount to consumable Lake Shore sample carrier boards (also pin compatible with Quantum Design sample carrier boards); 12 are included

Specifications summary

Pin-to-pin leakage current (base temp)	50 fA
Pin-to-insert body leakage current (base temp)	50 fA
Max current per pin	100 mA
Max voltage between any 2 pins and insert body	50 V
Operating temperature range	1.9 K to 400 K

Sample connections

Diagram 3 generally shows how the PPMS/M91 connection is made via the insert (Diagram 4) supplied by Lake Shore.

The M91 supports both van der Pauw (4-connection) and Hall bar (6-connection) geometries. These samples are wired to the Lake Shore sample board (Diagram 5). The sample board then snaps into the sample insert board located on the probe (Diagram 6).

When the insert is loaded into the PPMS, these sample connections are fully guarded up to the M91 via triaxial cables (included in kit). The integrated Cernox® sensor connections go to the PPMS, enabling temperature readings directly through MultiVu. Diagram 7 shows a close up view at the working end of the insert.

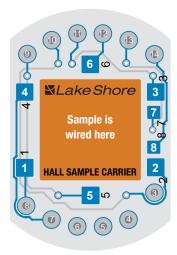


Diagram 5: Sample carrier board

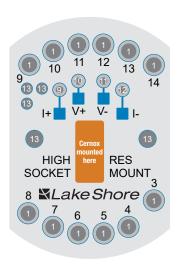


Diagram 6: Sample mount board

Diagram 4: Lake Shore insert




Diagram 7: Insert connections

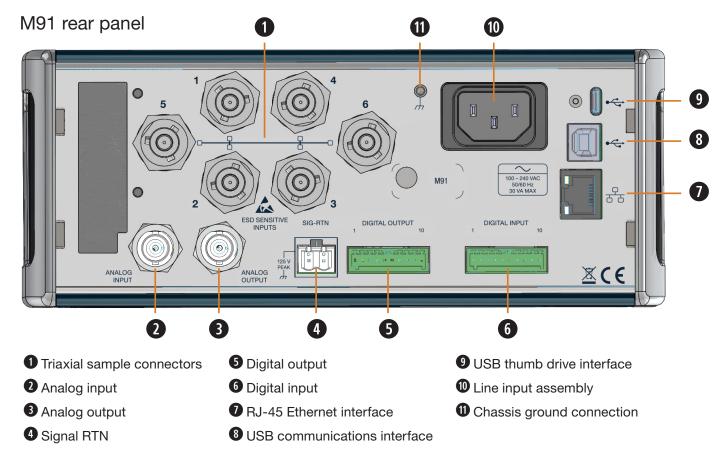
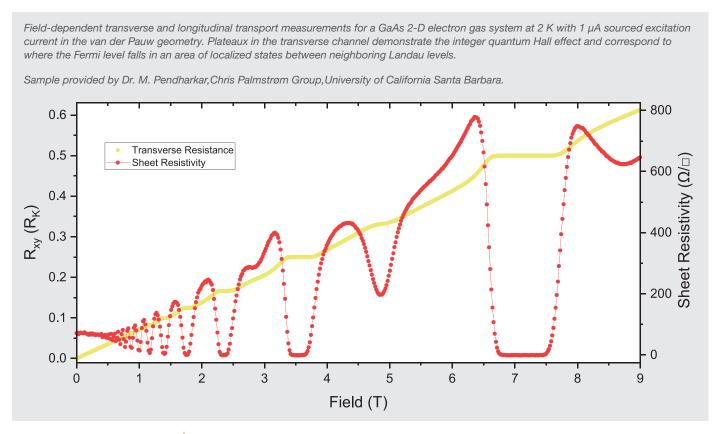


Diagram 8: Back panel of M91 instrument



MeasureLINK software

The M91's MeasureLINK™ software for Hall measurement control integrates easily with the PPMS MultiVu application software. MeasureLINK can be installed on the same PC with the MultiVu software or on a separate PC that is on the same network as the MultiVu PC.

Once installed, MeasureLINK:

- Provides a simple way to start and step through your measurement sequences, as well as chart, log, and organize the result
- Includes scripts for running Hall measurements and reporting the result
- Enables automated control of field and management of sample temperature
- Generates detailed reports including all the supporting intermediate data so you can readily confirm the integrity of the final results
- Allows for customization of measurement sequences for specific Hall research requirements (optional upgrade)

Home screen

Three main functions:

- Sample setup
- Sequencing
- Scripting

Sample setup screen

Associate sample information with a measurement sequence

Enter new sample information directly

Import sample information from previously-saved file

Sequence screen

Build a sequence of steps that define the desired measurement protocol

Choose from:

Measurement functions

Built-in functions

Control functions

- Go to field or temperature
- Loop field or temperature

Custom measurements

 Modified or specialized routines, previously defined by scripts

Script screen

Extend your system functionality by creating custom scripts

- Implement nearly any measurement
- Integrate third-party instruments

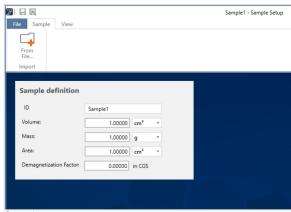
Modify existing scripts

Import other scripts

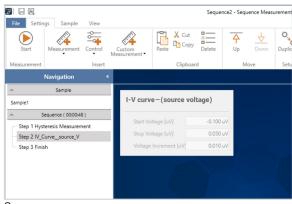
Simpler and faster than writing code



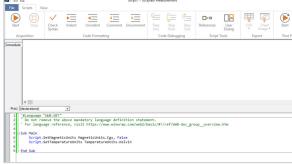
Home screen



Sample setup screen



Sequence screen



Script screen

Copyright © Lake Shore Cryotronics, Inc. All rights reserved. Specifications are subject to change.

Lake Shore Cryotronics, the Lake Shore logo, the square graph logomark, and Cernox are registered trademarks of Lake Shore Cryotronics. Inc.

All other trade names referenced are the service marks, trademarks, or registered trademarks of their respective companies.

042524

Questions? Answers?

Visit http://forums.lakeshore.com/ and become part of the conversation!

